

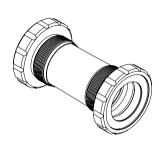
BSA Road

BOTTOM BRACKET

INSTALLATION

BSA Road TO FSA 386EVO **THREADED BB System** 434.8

TRIPEAK Product NO. EMA-IB30-FS★TF12





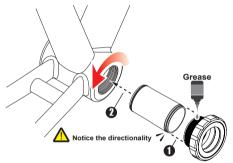


Drive Side

Step 1

THREADED (TWIST-LOCK)

DRIVE SIDE Cup set lock to 30Nm



Bearing Options

Non-Drive Side

★ S (Steel Bearing) / ★ C (Ceramic Bearing)

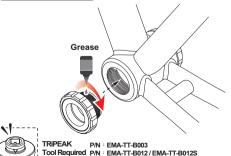
Bearing Size: 30 X 42 X 7mm (6806-2RS)

Replacement Bearing set TRIPEAK item NO. S: EMA-HP6806-2RS / C: EMA-JC6806-2RS Outer Seal Cover

Step 2

THREADED (TWIST-LOCK)

Non-DRIVE SIDE Cup set lock to 30Nm



Tool compatible with torque wrench

for installation use.

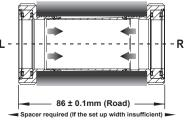


NOTICE

- To install TRiPEAK Bottom Bracket, we strongly recommend that you have a trained bicycle mechanic at your local bike shop.
- · Do not alter this product in any way as it can cause unseen damage. Any modifications to this product will void the warranty.
- Make sure with the crankset are firmly attached to the bottom bracket. Improperly attached cranks can become detached from the BB set.
- · When cleaning the bottom bracket set, only use mild soap and water. Never spray with high-pressure water. It will cause BB cup internal water ingress and influencing the bearing rolling lifetime.
- · If you have any questions or concerns about this product Please feel free to contact us. E-mail:info@tripeakbearing.com



Installed-Width



www.tripeakbearing.com